

# ECLIPSE

**TECHNICAL DATA SHEET** 

### TANSUN ECLIPSE NO GLARE HEATER

#### BUILT TO PERFORM | ENGINEERED TO PERFECTION

The Tansun Eclipse is a no glare infrared heater. Constructed from powder coated black profiles, its modern sleek design will allow it to fit easily into upscale environments and it is also perfect for where heat is required but without the glare. The very latest in design and engineering, the Eclipse incorporates the most advanced ceramic heating technology, which gives the heater higher energy efficiency than others of its kind.

The Eclipse gives off medium wave infrared heat, which is perfect for ambient, comfort heating. The radiant heat is absorbed by people either indoors or out.

## **KEY BENEFITS**

• No Glare

Model

SH2-1500W

SH3-2250W

SH4-3000W

- Superior Heat Output
- Stylish Design

Voltage

(V)

230

230

230

- Weather Resistant
- Zero Maintenance

Lamps x Power

(Kw)

2 x 750

3 x 750

4 x 750

**Total Power** 

(Kw)

1.5

2.25

3.0

**Minimum height** 

from floor

2m

2m

2m

Minimum

from c

0.3m

0.3m

0.5m

0.5m

			SH2
			SH3
1			SH4
um distance om ceiling	Minimum distance from side wall	Weight without guard	Body Dimensions (W x H x D) (mm)
0.3m	0.5m	5.2kg	943 x 111 x 169

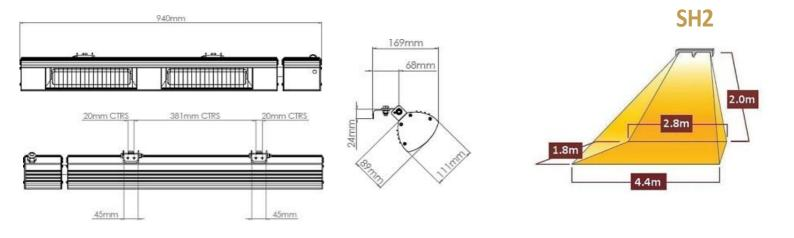
7.1kg

8.9kg

1303 x 111 x 169

1663 x 111 x 169

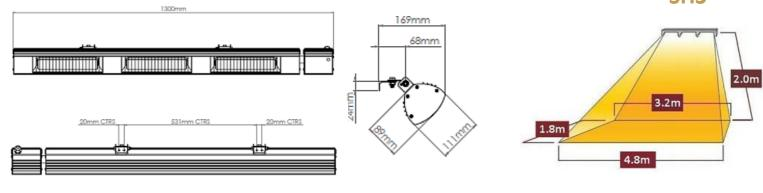
# TANSUN ECLIPSE NO GLARE HEATER



D-----

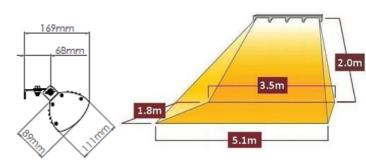
SH3

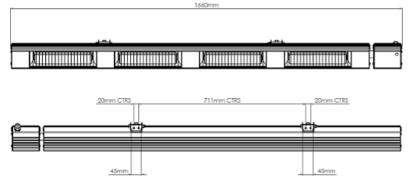
-0





SH4





## TANSUN ECLIPSE

#### **APPLICATIONS INCLUDE:**

Restaurants Office Space Conservatories Studios Hotel Environments & many more

