

ECLIPSE

TECHNICAL DATA SHEET

TANSUN ECLIPSE

NO GLARE HEATER

BUILT TO PERFORM | ENGINEERED TO PERFECTION

FOR INDOOR USE ONLY

The Tansun Eclipse is a no glare infrared heater. Constructed from powder coated black profiles, its modern sleek design will allow it to fit easily into upscale environments and it is also perfect for where heat is required but without the glare. The very latest in design and engineering, the Eclipse incorporates the most advanced ceramic heating technology, which gives the heater higher energy efficiency than others of its kind.

The Eclipse gives off medium wave infrared heat, which is perfect for ambient, comfort heating. The radiant heat is easily absorbed by people, leading to a cozy environment.

KEY BENEFITS

- No Glare
- Superior Heat Output
- Stylish Design
- Gentle Form of Heat
- Zero Maintenance

Model	Voltage (V)	Lamps x Power (Kw)	Total Power (Kw)	Minimum height from floor	Minimum distance from ceiling	Minimum distance from side wall	Weight without guard	Body Dimensions (W x H x D) (mm)
SH2-1500W	230	2 x 750	1.5	2m	0.3m	0.5m	5.2kg	943 x 111 x 169
SH3-2250W	230	3 x 750	2.25	2m	0.3m	0.5m	7.1kg	1303 x 111 x 169
SH4-3000W	230	4 x 750	3.0	2m	0.3m	0.5m	8.9kg	1663 x 111 x 169

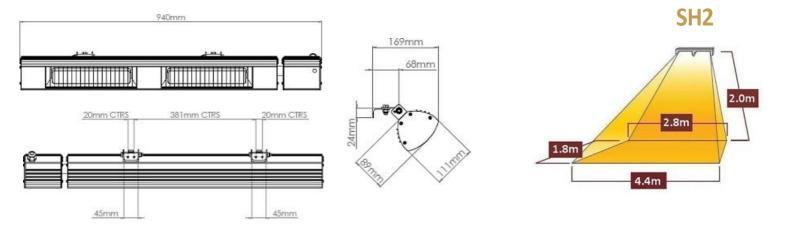






CE

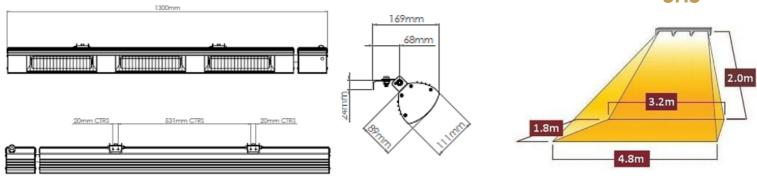
TANSUN ECLIPSE NO GLARE HEATER



□-----

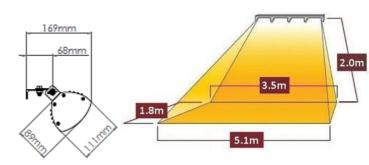
SH3

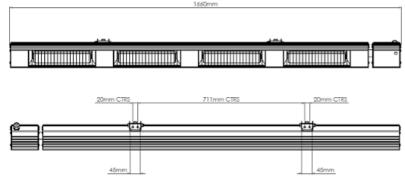
-0





SH4





TANSUN ECLIPSE

APPLICATIONS INCLUDE:

Restaurants Office Space Conservatories Studios Hotel Environments & many more

